Not for retail distribution - Marketing communication for institutional investors only

Alma Platinum IV MidOcean Absolute Return Credit

Data as of

28 March 2024

Fund AUM

\$95,717,553

Fund Launch 13 January 2016 ALMA CAPITAL

Investment Strategy

• The Fund is an open-ended UCITS compliant fund that employs an absolute return long/short approach to investing in liquid performing high-yield bonds.

• The Strategy is designed to capitalize on structural and technical inefficiencies in the liquid credit markets, especially on the short-end of the credit curve. MARC deploys a systematic and repeatable credit investing process in low duration credit and relative value trading, paired with tactical hedging, which in combination produce high-yield-like returns with less volatility and more downside protection.

•The Investment Manager typically constructs the portfolio with a net long bias and will seek to dynamically adjust the Sub-Fund's net credit exposure and market exposure to optimize the portfolio's risk profile given the prevailing market conditions.

Investment Manager -MidOcean Partn<u>ers</u>⁽¹⁾

 SEC-registered New York-based independent investment advisor founded in 2009, with over \$10bn in AUM.

• Portfolio management team relies on extensive research capabilities provided by the firm across strategies.

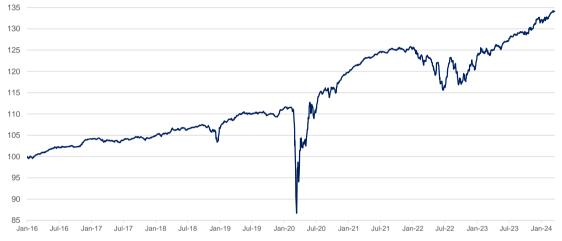
• Specialised in alternative credit investment.

 Signatory to the United Nations
Principles for Responsible Investment and support the Task Force on
Climate-Related Financial
Disclosures.

Fund ESG Recognitions



Performance History (13 January 2016 - 28 March 2024)⁽²⁾



Alma Platinum IV MidOcean Absolute Return Credit (I1C-U Share Class)

Fund Performance Summary (I1C-U Share Class) ⁽²⁾

			Re	turn	Annualised Return			
		1M	6M	YTD	ITD	1Y	3Y	ITD
MidOcean Absolute Re	eturn Credit	0.74%	3.78%	1.10%	34.14%	7.53%	3.09%	3.64%
Volatility since launch:	5.57%							

Please refer to our website to find performances for other shares classes.

Monthly Fund Performance (I1C-U Share Class)⁽²⁾

Year	Jan	Feb	Mar	Apr	May	Jun	Jul	Aug	Sep	Oct	Nov	Dec	YTD
2024	-0.26%	0.62%	0.74%										1.10%
2023	3.10%	0.38%	0.06%	1.19%	-0.62%	1.29%	0.89%	0.66%	0.15%	-0.26%	1.42%	1.48%	10.14%
2022	-1.08%	-0.61%	-0.03%	-1.18%	-0.10%	-5.06%	4.14%	0.52%	-3.35%	1.49%	1.10%	0.19%	-4.18%
2021	0.67%	0.76%	0.87%	0.62%	0.19%	0.72%	0.21%	0.35%	0.06%	0.30%	-0.71%	0.91%	5.06%
2020	0.23%	-0.58%	-10.74%	4.72%	5.35%	0.02%	5.33%	0.85%	-0.49%	-0.18%	2.71%	1.41%	7.86%
2019	4.10%	0.73%	-0.01%	1.11%	0.37%	-0.15%	0.13%	0.14%	-0.34%	0.03%	-0.61%	1.44%	7.08%
2018	0.62%	0.12%	0.09%	0.59%	0.09%	0.11%	0.24%	0.29%	0.35%	-0.41%	-0.71%	-2.39%	-1.03%
2017	0.13%	-0.01%	-0.65%	0.16%	-0.04%	0.12%	0.28%	0.12%	0.31%	-0.18%	-0.03%	0.36%	0.57%
2016	0.10%*	0.18%	0.53%	0.35%	0.59%	0.46%	0.16%	-0.04%	-0.06%	0.05%	1.19%	0.52%	4.10%

*Performance has been calculated since the share class launch

(1) Represents the views of MidOcean Credit Fund Management, L.P. Alma Capital Investment Management does not take any responsibility for these views and does not necessarily endorse or support such views. (2) Source: Alma Capital Investment Management. The Fund's performance above is shown net of all fund fees. Past performance is not a reliable indicator of future returns. (3) Source: Alma Capital Investment Management. VaR is generated through Arkus Risk Services. The figure represents the current maximum loss anticipated with a 99% confidence level over a 20 day period. All information as of 28 March 2024 unless otherwise specified. Please refer to the disclaimers at the end of this document.

Alma Capital Commitments



Contact Details

+33 1 56 88 36 61 (FR) info.investors@almacapital.com www.almacapital.com

Alma Platinum IV MidOcean Absolute Return Credit

Fund AUM

\$95,717,553

Fund Launch 13 January 2016



Fund Characteristics

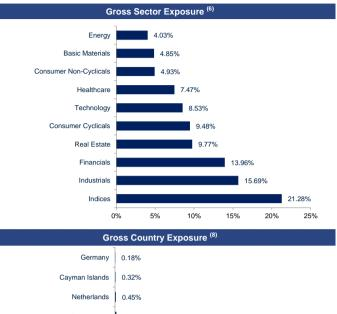
Data as of

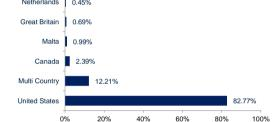
28 March 2024

Credit Spectru	ım & Risk Ty	pe Exposure	e (% AUM) ^{(4) (5}	i)
Credit Spectrum	Net	Long	Short	Gross
AAA-AA	0.00	0.00	0.00	0.00
A-BBB	24.70	24.70	0.00	24.70
BB-B	102.27	112.38	-10.11	122.49
CCC-C	23.44	28.46	-5.02	33.48
Distressed	0.00	0.00	0.00	0.00
Not Rated	-33.32	9.07	-42.39	51.46
TOTAL	117.10	174.62	-57.52	232.14
Risk Type	Net	Long	Short	Gross

KISK Type	Net	Long	Short	Gross
Equity	-0.37	0.19	0.57	0.76
Credit	117.10	174.62	57.52	232.14
TOTAL	116.73	174.81	58.08	232.89

Net Interest Rate DV01 Exposure (in bps) ⁽⁷⁾					
Region	0-3Y	3-7Y	7-15Y	15Y+	TOTAL
North America	-2.3476	-0.7768	0.0000	0.0000	-3.1243
Europe	-0.1175	-0.0128	0.0000	0.0000	-0.1303
Asia	0.0000	0.0000	0.0000	0.0000	0.0000
Oceania	0.0000	0.0000	0.0000	0.0000	0.0000
Global	0.0073	0.0085	0.0000	0.0000	0.0158
TOTAL	-2.4577	-0.7811	0.0000	0.0000	-3.2388





Key Facts

Issuer / Manager	Alma Platinum IV / Alma Capital Investment Management						
Fund Type		Luxembourg UCITS SICAV					
Share Classes	I1C-U	I1C-E	I1C-G				
ISIN-Code	LU2382212186	LU2382211964	LU2382212004				
BBG Ticker	ALARI1C LX	ALARCIE LX	ALARCIG LX				
Currency	USD	EUR	GBP				
Management Fee p.a. ⁽⁹⁾	1.34%	1.34%	1.34%				
Tax d'abonnement p.a.	0.01%	0.01%	0.01%				
Performance Fee (10)	20.00%	20.00%	20.00%				
Initial Issue Price	\$100	€ 100	£100				
Launch Date	13 January 2016	13 January 2016	31 August 2018				
Subscription/Redemption Cut-Off		3:00 p.m. CET (T-3)					
Transaction Day (T)	Weekly, each Wednesday, except in the last calendar w	eek of each month, where it is the last Business Day of the month (su	bject to not more than one Transaction Day per week)				
NAV Publication		Daily, published on a T+2 basis					
Settlement		T+4					
Depositary, Administrator, Transfer Agent		CACEIS Investor Services Bank S.A					
Registered Countries (11)		Luxembourg					
SRI		3					

(4) Source: Alma Capital Investment Management. Total Gross exposure for bond issues grouped by rating bucket. (5) Source: Alma Capital Investment Management. Equity options are included in the exposure by risk type and are calculated on a delta adjusted basis. (6) Source: Alma Capital Investment Management. Exposure by sector is calculated on a delta adjusted basis. The data for the chart has been rebased to 100% for illustrative purposes. (7) Source: Alma Capital Investment Management. Exposure by sector is calculated on a delta adjusted basis. (6) Source: Alma Capital Investment Management. Exposure by sector is calculated on a delta adjusted basis. (6) source: Alma Capital Investment Management. Exposure by sector is calculated on a delta adjusted basis. (6) Source: Alma Capital Investment Management. Exposure by sector is calculated on a delta adjusted basis. (6) Source: Alma Capital Investment Management. Exposure by country of risk is calculated on a delta adjusted basis and is determined by the country where the issuer of the security generates a majority of its revenue, where this information is available. The data for the pie chart has been rebased to 100% for illustrative purposes. (9) Management Fee is payable monthly to the Management Company and is calculated on each Valuation Day on the basis of the Net Asset Value of the relevant Share Class. The Investment Manager is remunerated by the Management Company out of the Management Fee. (10) The Performance Fee is deducted from the NAVs cumulative outperformance subject to a high watermark.(11) Registered countries where at least one share of the fund is registered. All information as of 28 March 2024 unless otherwise specified. Please refer to the disclaimers at the end of this document.

Alma Platinum IV MidOcean Absolute Return Credit

Data as of

28 March 2024

Fund AUM \$95.717.553

Fund Launch 13 January 2016



Commentary - MidOcean Partners - March 2024 (12)

The Alma Platinum IV MidOcean ARC (the "Fund") returned 0.74% in March, underperforming the BAML US High Yield Index ("The Index") by approximately 45bps.

Throughout the month of March, despite a mid-month respite where investors absorbed potentially stickier than expected inflation, a resilient labor market, and weaker-than-expected retail sales, risk assets continued their steady climb higher. Stocks once again outperformed credit while Treasuries and US Investment Grade ("IG") bounced back to produce positive returns. For the third straight month, US High Yield ("HY") and US Leveraged Loans ("LL") produced positive results. For the first time in 2024, HY produced positive price return in the month (+0.65% in March, -0.24% in February, -0.51% in January), as spreads reached multi-year tights. With the favorable backdrop for defaults and primary markets remaining vibrant, CCCs returned 1.26% while the rally in rates helped buoy BBBs and BBs, which returned 1.29% and 1.26%, respectively. Bs lagged the rest of the cohort, returning 1.04% in the month.

The Fund remained active in the month of March, selling down certain short duration high yield positions that had reached their fair value while rotating into other longs. Positive performance during the month was mainly due to the Fund's core high yield long book. Detractors during the month were the Fund's short book, as well as the negative price action in a Telecommunications Company, a position we exited following the orthogonal shift in financial policy and posture from management. While a surprise, the loss associated with this position was manageable and we will look to deploy the capital into new situations with a cleaner path forward.

Looking ahead, we continue to find the hunting ground for off-market and short duration opportunities to be particularly compelling, but also remain cautious around reaching for generic risk. We continue to focus on patience and waiting for the eventual market sell-off to cover shorts and establish new attractive longs. We expect to continue our active management of the short book, staying nimble and rotating to the best use of capital throughout the year.

Disclaimer

MARKETING COMMUNICATION

Alma Platinum IV is a Luxembourg undertaking for collective investment pursuant to Part I of the law of 17 December 2010 relating to undertakings for collective investment. It is registered with the Luxembourg Trade and Companies

Alma Capital Investment Management S.A. acts as the management company. It is governed by chapter 15 of the law of 17 December 2010 and supervised by the Commission de Surveillance du Secteur Financier (CSSF) in Luxembourg under number S00000930. It is incorporated under the form of a société anonyme and has its registered address at 22-24, Boulevard Royal, L-2449 Luxembourg, Grand Duchy of Luxembourg. It is registered with the

Luxembourg Trade and Companies' Register under number B171608 and its website is: www.almacapital.com MidOcean Credit Fund Management, LP acts as the delegated Investment Manager. Except as otherwise stated, MidOcean Credit Fund Management, LP does not take any responsibility for the accuracy of the contents of this document, and what agence in the back of the Fund. MidOcean Credit Fund Management, LP disclams any liability for any direct, indirect, consequential or other losses or damages including loss of profits incurred by you or by any third party that may arise from any reliance on this document, and the liability, accuracy or completeness thereof. MidOcean Credit Fund Management, LP is not responsible for, nor involved in, the marketing, distribution or sales of shares or interests in the Fund and is not responsible for compliance with any marketing or promotion laws, rules or

regulations; and no third party is authorised to make any statement about any of MidOcean Oredit Fund Management, LP's products or services in connection with any such marketing, distribution or sales. This material is issued and has been prepared by the management company. It contains opinions and statistical data that are considered lawful and correct on the day of their publication according to the economic and financial

environment at the time. This document does not constitute investment advice or form part of an offer or invitation to subscribe for or to purchase any financial instrument(s) nor shall it or any part of it form the basis of any contract or commitment whatsoever

This document has been prepared without consideration of the investment needs, objectives or financial circumstances of any investor. Before making an investment decision, investors need to consider, with or without the assistance of an investment adviser, whether the investments and strategies described or provided by Alma Capital Investment Management, are appropriate, in light of their particular investment needs, objectives and financial circumstances. Any report or analysis within this document is shown for information, discussion or illustrative purposes and does not constitute an offer, recommendation or solicitation to conclude a transaction and should not be treated as giving investment advice

Past performance does not predict future returns.

The performance figures disclosed in this document are based on the net asset values in US Dollar. Returns may increase or decrease as a result of currency fluctuations.

The information contained in this document is provided for information purposes only. Any investment decision in relation to a fund should be based solely on the latest version of the prospectus (which includes the specific risks that investors should consider before investing), the audited annual and, if more recent, un-audited semi-annual reports and the Key Information Document (KID), all of which are available in English upon request to Alma Capital Investment Management S.A., 22-24, Boulevard Royal, L-2449 Luxembourg, Grand Duchy of Luxembourg or on www.almacapital.com All information referred to in the present document is available on www.almacapital.com

© Alma Capital Investment Management S.A. 2024. All rights reserved. No further distribution is allowed without prior written consent of the Issuer

(12) Information provided by MidOcean Credit Fund Management, L.P. Alma Capital Investment Management and its affiliates take no responsibility for the content. All information as of 28 March 2024 unless otherwise specified. Please refer to the disclaimers at the end of this